### **Knowledge Organiser Year 6 Unit: Light**

#### Light sources can be both natural and man-made.

A lens is a piece of transparent glass or plastic that bends light.

FACTOIDS:



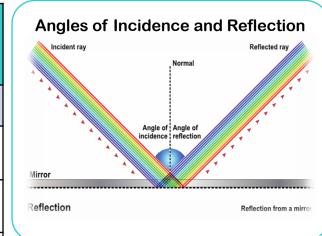
Light only travels in straight lines.


# **Lesson Sequence** Can you find out more? Compare materials of different transparencies Describe how lenses can be used **Explore water lenses** 3 Describe the reflection of light 4 Investigate light colour mixing Explain how shadows form 6

### **ROCKET WORDS** Learn these words and their definitions.

Key Word	Definition
transparent	An object or material that allows light to pass through easily.
opaque	An object or material which doesn't allow light through.
translucent	An object or material which allows some light to pass and scatters light rays.
magnify	To make an image larger.
angle of incidence	The angle made by a light ray as it strikes a mirror.
angle of reflection	The angle made by a light ray as it reflects off a mirror.
lens	A transparent material which changes the direction of movement of light.
refraction	The action of distorting an image by viewing through a medium.



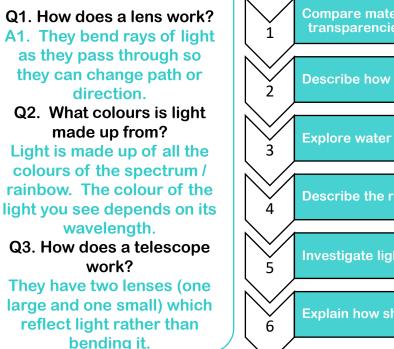




С

Μ

Light filters can be used to mix or change the colour of the light.



## Unit: Light

This unit will help you understand how light travels, as well as exploring how the path and colour of light can change. A key focus is lenses, and how lenses in our eye, in cameras and in can change the way we view an object.

It is important to think about how lenses are used in research and industry, which is why many of the activities in this unit will help you build your own lenses or observe objects through a lens. We take light for granted, but it is amazing how it moves, reflects and change .